How to measure **KITCHEN COUNTERTOPS**

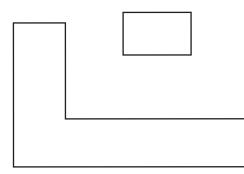


Items needed: Pen, Paper, Tape Measure

STEP 1: MAKE A DIAGRAM

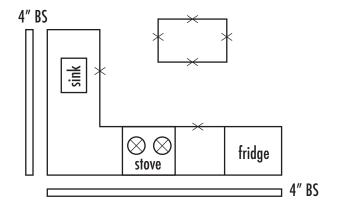
Sketch the basic shapes in the area.







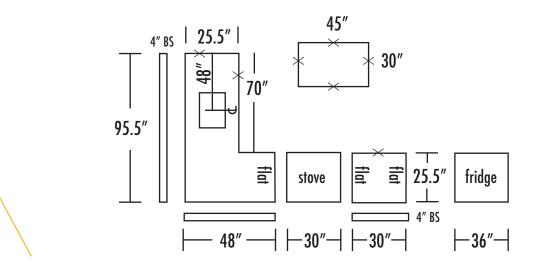
Mark the locations of the sink, dishwasher, fridge, stove, window, backsplash, and polish edge.





STEP 3: MEASURE DIMENSIONS

Use your measuring tape to find the length of each side and write down the measurement next to the corresponding location on your diagram.



STEP 4: CONTACT US

Call 240.625.9055 or visit us at 286 Langston Blvd, Martinsburg, WV 25404.